SPECIFICATIONS





120-277 Universal Voltage





These decorative LED Bollards are designed and produced to provide uniform ambient lighting while accenting any landscape. This bollard provides low glare and cost-effective pathway lighting.



Solas Ray Bollards quickly become a featured addition to illuminate and accent landscaping, walkways, buildings, hospitals, office buildings, schools and parking areas. Anywhere security, visibility and safety is needed, ask for quality, demand performance and expect reliability from Solas Ray bollards.



SPECIFICATIONS & FEATURES:

Housing:

Extruded Aluminum Housing with Flush Mounting Base & Vandal-Resistant Screws, Flat Top. Powdercoat Finish Over a Chromate Conversion Coating, Sealed Driver Compartment.

Lens:

Clear Inner Lens to Seal LED Array.

Mounting:

Mounting Kit with 8" Anchor Bolts (Included).

LED:

Delivered Lumens: 1,611 (Clear Array Lens)

CRI: 80+

CCT: 4000K, 5000K

Aluminum Boards

Wattage:

Array: 16.6w, System: 19.7w

Driver:

Dimmable Electronic Driver, 120-277V, 50/60Hz

Listings & Ratings:

CSA: Listed for Wet Locations, ANSI/UL 1598, 8750 IP67 Sealed LED Compartment.

Operating Temperatures: -20°C to +40°C

Options:

Surge Protection

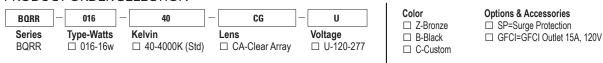
Custom Colors Available Upon Request.

5-Year Warranty

PRODUCT DESCRIPTION

CATALOG NUMBER	NAME	DESCRIPTION					
BQRR-016-40-CA-U	Bollard Type V	16w	120-277v	4000K	Clear Array Lens	(Includes 8″ anchor kit)	

PRODUCT ORDER SELECTION





Round Reveal LED Bollard

ACCESSORIES

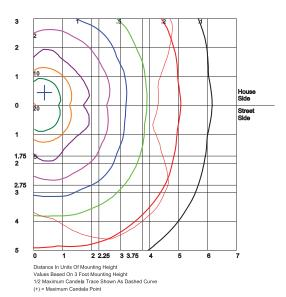


Order separately, Field installed

- □ BOLAN-4 = Mounting Kit, Includes Bracket & Three (3) 4" Anchor Bolts
- □ BOLAN-8 = Mounting Kit, Includes Bracket & Three (3) 8" Anchor Bolts
- □ BOLAN-12 = Mounting Kit, Includes Bracket & Three (3) 12" Anchor Bolts
- □ BOLAN-15 = Mounting Kit, Includes Bracket & Three (3) 15" Anchor Bolts
- ☐ BOLRM = Root Mount Kit

PHOTOMETRIC DATA

Decorative Round Reveal LED Bollard



BQRR-016-40-CA-U



SPECIFICATIONS





120-277 Universal Voltage





decorative LED Bollards designed and produced to provide uniform ambient lighting while accenting any landscape. This bollard provides low glare and cost-effective pathway lighting.



Solas Ray Bollards quickly become a featured addition to illuminate and accent landscaping, walkways, buildings, hospitals, office buildings, schools and parking areas. Anywhere security, visibility and safety is needed, ask for quality, demand performance and expect reliability from Solas Ray bollards.



SPECIFICATIONS & FEATURES:

Housing:

Extruded Aluminum Housing with Flush Mounting Base & Vandal-Resistant Screws, Flat Top, Powdercoat Finish Over a Chromate Conversion Coating, Sealed Driver Compartment.

Lens:

Clear Inner Lens to Seal LED Array.

Mounting:

Mounting Kit with 8" Anchor Bolts (Included).

LED:

Delivered Lumens: 1,611 (Clear Array Lens)

Available Upon Request.

CRI: 80+

CCT: 4000K, 5000K

Aluminum Boards

Wattage:

Array: 16.6w, System: 19.7w

Driver:

Dimmable Electronic Driver, 120-277V, 50/60Hz

Listings & Ratings:

CSA: Listed for Wet Locations, ANSI/UL 1598, 8750 IP67 Sealed LED Compartment.

Operating Temperatures: -20°C to +40°C

Options:

Surge Protection

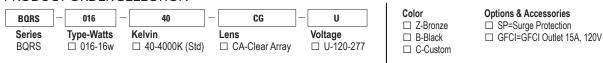
Custom Colors Available Upon Request.

5-Year Warranty

PRODUCT DESCRIPTION

CATALOG NUMBER	NAME	DESCRIPTION					
BQRS-016-40-CA-U	Bollard Type V	16w	120-277v	4000K	Clear Array Lens	(Includes 8" anchor kit)	

PRODUCT ORDER SELECTION





Square Reveal LED Bollard

ACCESSORIES

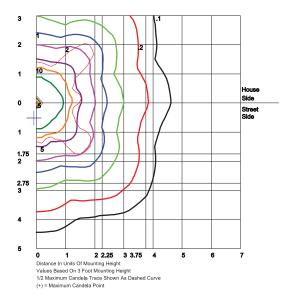


Order separately, Field installed

- □ BOLAN-4 = Mounting Kit, Includes Bracket & Three (3) 4" Anchor Bolts
- □ BOLAN-8 = Mounting Kit, Includes Bracket & Three (3) 8" Anchor Bolts
- □ BOLAN-12 = Mounting Kit, Includes Bracket & Three (3) 12" Anchor Bolts
- □ BOLAN-15 = Mounting Kit, Includes Bracket & Three (3) 15" Anchor Bolts
- ☐ BOLRM = Root Mount Kit

PHOTOMETRIC DATA

Decorative Square Reveal LED Bollard



BQRS-016-40-CA-U

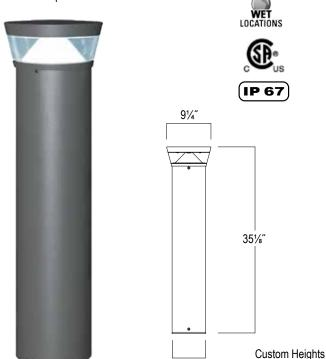


SPECIFICATIONS DESIGNER bollardLIGHTING



120-277 Universal Voltage

Round Flat Top COB LED Bollard



These stylized LED Bollards are designed and produced to provide uniform ambient lighting while accenting any landscape. This bollard provides low glare and highly cost-effective pathway lighting.



Solas Ray Bollards quickly become a featured addition to illuminate and accent landscaping, walkways, buildings, hospitals, office buildings, schools and parking areas. Anywhere security, visibility and safety is needed, ask for quality, demand performance and expect reliability from Solas Ray bollards.



SPECIFICATIONS & FEATURES:

Housing:

Extruded Aluminum Housing with Flush Mounting Base & Vandal-Resistant Screws, Flat Top. Powdercoat Finish Over a Chromate Conversion Coating, Internal Driver Tray for Easy Maintenance Reflector:

Reflective White Polycarbonate Cone Reflector Lens:

Clear Polycarbonate Vandal-Resistant Lens

Mounting:

Mounting Kit with 8" Anchor Bolts (Included).

Available Upon Request.

Distribution:

Type VS

LÉD:

QSSI Cool Copper COB

Delivered Lumens: 2,409

CRI: 80+

CCT: 4100K

Wattage:

COB: 20w; System 20w

Dimmable Electronic Driver, 120-277V, 50/60Hz

Listing & Ratings:

CSA: Listed for Wet Locations.

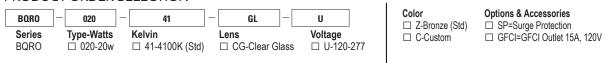
IP67

5-Year Warranty

PRODUCT DESCRIPTION

CATALOG NUMBER	NAME	DESCRIPTION				
BQRO-020-41-CG-U	Bollard COB	20w	120-277v	4100K	Clear Glass	(Includes 8" anchor kit)

PRODUCT ORDER SELECTION





Round Flat Top COB LED Bollard

ACCESSORIES

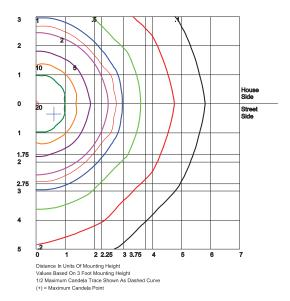


Order separately, Field installed

- ☐ BOLAN4 = Mounting Kit, Includes Bracket & Three (3) 4" Anchor Bolts
- □ BOLAN8 = Mounting Kit, Includes Bracket & Three (3) 8" Anchor Bolts
- □ BOLAN12 = Mounting Kit, Includes Bracket & Three (3) 12" Anchor Bolts
- □ BOLAN15 = Mounting Kit, Includes Bracket & Three (3) 15" Anchor Bolts
- □ BOLRM = Root Mount Kit

PHOTOMETRIC DATA

Square Flat Top COB LED Bollard



BQSQ-020-41-CG-U

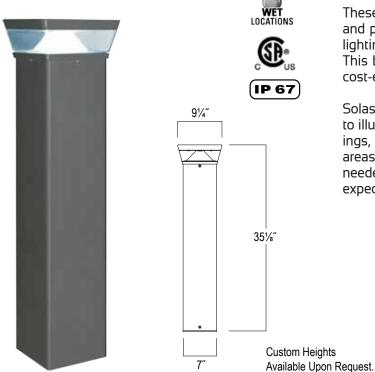


DESIGNER **SPECIFICATIONS** bollardLIGHTING



120-277 Universal Voltage

Square Flat Top COB LED Bollard



These stylized LED Bollards are designed and produced to provide uniform ambient lighting while accenting any landscape. This bollard provides low glare and highly cost-effective pathway lighting.



Solas Ray Bollards quickly become a featured addition to illuminate and accent landscaping, walkways, buildings, hospitals, office buildings, schools and parking areas. Anywhere security, visibility and safety is needed, ask for quality, demand performance and expect reliability from Solas Ray bollards.



SPECIFICATIONS & FEATURES:

Housing:

Extruded Aluminum Housing with Flush Mounting Base & Vandal-Resistant Screws, Flat Top. Powdercoat Finish Over a Chromate Conversion Coating, Internal Driver Tray for Easy Maintenance Reflector:

Reflective White Polycarbonate Cone Reflector

Clear Polycarbonate Vandal-Resistant Lens

Mounting:

Mounting Kit with 8"

Anchor Bolts (Included).

Distribution: Type VS

LED:

QSSI Cool Copper COB Delivered Lumens: 2,409

CRI: 80+

CCT: 4100K

Wattage:

COB: 20w; System 20w

Driver:

Dimmable Electronic Driver, 120-277V, 50/60Hz

Listing & Ratings:

CSA: Listed for Wet Locations.

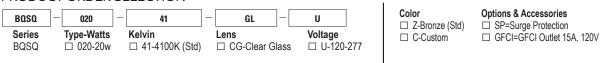
IP67

5-Year Warranty

PRODUCT DESCRIPTION

CATALOG NUMBER	NAME	DESCRIPTION				
BQSQ-020-41-CG-U	Bollard COB	20w	120-277v	4100K	Clear Glass	(Includes 8" anchor kit)

PRODUCT ORDER SELECTION





Square Flat Top COB LED Bollard

ACCESSORIES

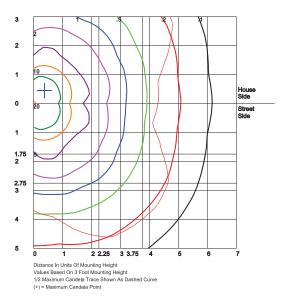


Order separately, Field installed

- ☐ BOLAN4 = Mounting Kit, Includes Bracket & Three (3) 4" Anchor Bolts
- □ BOLAN8 = Mounting Kit, Includes Bracket & Three (3) 8" Anchor Bolts
- □ BOLAN12 = Mounting Kit, Includes Bracket & Three (3) 12" Anchor Bolts
- ☐ BOLAN15 = Mounting Kit, Includes Bracket & Three (3) 15" Anchor Bolts
- ☐ BOLRM = Root Mount Kit

PHOTOMETRIC DATA

Square Flat Top COB LED Bollard



BQRO-020-41-CG-U

